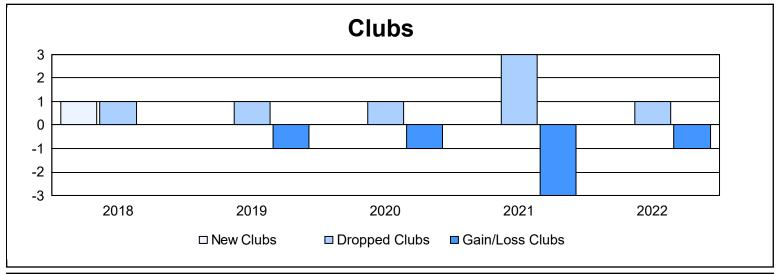
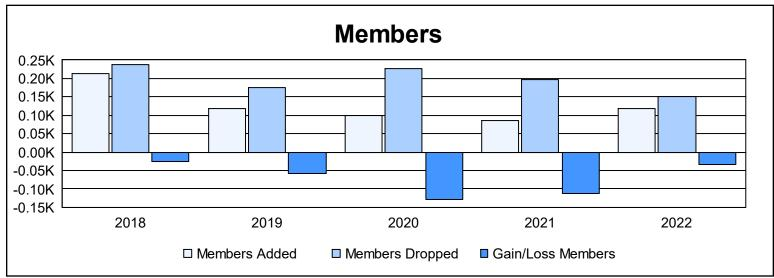
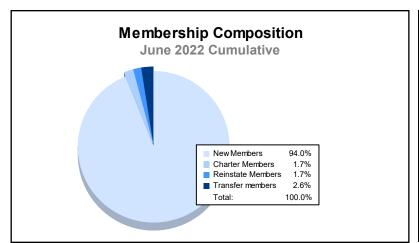
District 1 D

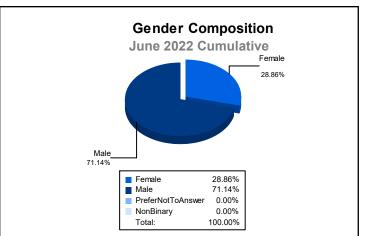
As of June 2022 Cumulative

Year	New Clubs	Dropped Clubs	Gain/ Loss Clubs	New Members	Charter Members	Reinstate Members	Transfer Members	Total Member Added	Total Members Dropped	Gain/ Loss Members
2017-2018	1	1	0	173	30	1	8	212	238	-26
2018-2019	0	1	-1	99	2	6	12	119	176	-57
2019-2020	0	1	-1	80	5	8	6	99	228	-129
2020-2021	0	3	-3	64	0	6	15	85	198	-113
2021-2022	0	1	-1	110	2	2	3	117	152	-35
Average	0	1	-1	105	8	5	9	126	198	-72









MBR0065 Page 2 of 2 9/12/2022 2:34:23PM